




6/29/2023

Worklist: 6419

LAB CASE	<u>ITEM</u>	ITEM TYPE	DESCRIPTION
C2023-1243	1	ВСК	AM 27 Blood THC Quant by LC-QQQ
C2023-1265	1	ВСК	AM 27 Blood THC Quant by LC-QQQ
C2023-1300	1	ВСК	AM 27 Blood THC Quant by LC-QQQ
C2023-1319	1	ВСК	AM 27 Blood THC Quant by LC-QQQ
C2023-1336	1	ВСК	AM 27 Blood THC Quant by LC-QQQ
C2023-1338	2	ВСК	AM 27 Blood THC Quant by LC-QQQ
C2023-1359	1	ВСК	AM 27 Blood THC Quant by LC-QQQ
C2023-1368	1	UCK	AM 27 Urine Cannabinoids Confirmation by LC-QQQ
C2023-1383	1	ВСК	AM 27 Blood THC Quant by LC-QQQ
C2023-1390	1	BCK	AM 27 Blood THC Quant by LC-QQQ





AM# 27: Quantitation of THC and Metabolites in Blood and Urine by LC-MS/MS

Extraction Date 6/28/23 Analyst: Anne Nord

Plate lot#: 230113 Plate re-test: 7/13/23

Mobile phase A: 0.1% Formic Acid in LCMS Water Mobile phase B: 0.1% Formic acid in Acetonitrile

MTBE LCMS Methanol Hexane

Blank Blood Lot: 23C57106 Urine Blank: 61423 Column: UCT Selectra DA 100 x 2.1mm 3um

LCMS-QQQ ID: 69679

Pre-Analytic:

☑ 1. Check levels of mobile phases and needle wash refill as needed. Ensure waste is not full.

☑ 2. Ensure correct column is installed and begin mobile phase flow allow to equilibrate ~ 30 minutes.

Analytic:

- ☑ 1. Remove standards, plate, controls, and samples from cold storage. Allow to reach room temperature.
- ☑ 2. Urine hydrolysis: add 1.5 ml urine to blank plate, add 250 ul 1N KOH mix and incubate at 40 degrees for 15 minutes.

Pipette 1000μL (calibrated pipette) blood or 1000μL hydrolyzed urine Pipette ID: K52558G in wells of analytical (standards) plate.

- ☑ 3. Place on shaking incubator at ambient temp., 900rpm for 15 minutes.
- Δ 4. Pipette 500μL 0.1% formic acid in water blood sample, 500 ul saturated phosphate buffer in urine in wells of analytical plate.
- ∑ 5. Place on shaking incubator at ambient temp., 900rpm for 15 minutes.
- ⊠ 6. Transfer 800μL of blood+acid or urine acid mixture to corresponding wells of SLE+ plate.
- ✓ 7. Apply positive pressure for approx. 10-15 seconds (or until no liquid remains on top of sorbent).
 (Load at 85-100 PSI- Selector to the right) Manifold ID: 66792
- ⊠ 8. Wait 5 minutes.
- ⊠ 9. Add 2.25mL MTBE. (Add in 3 increments of 750uL)
- \boxtimes 10. Wait 5 minutes.
- ☑ 11. Apply positive pressure for approx. 15 seconds. (10-15 PSI- Selector to the left).
- ≥ 12. Add 2.25mL Hexane. (Add in 3 increments of 750uL)
- \boxtimes 13. Wait 5 minutes.
- ☑ 14. Apply positive pressure for approx. 15 seconds. (10-15 PSI- Selector to the left).
- ☑ 16. Reconstitute in 100µL 100% MeOH and heat seal plate with foil. Place in autosampler and run worklist.

Post-Analytic

- \boxtimes 1. Create batch and process data.
- \boxtimes 2. Make any necessary integration changes, Curve weighting of Linear 1/x with r^2 values ≥ 0.98 for each analyte
- \boxtimes 3. RT +/- 3% or 0.100 min, whichever is greater, +/- 20% Accuracy for greater than (+/- 30% for 10ng/ml or less). Ion ratios must be within +/- 20% of the averaged calibrators. SN > 10
- ☑ 5. Did all QCs pass for each analyte? (if not is it describe in comments section)
- ⊠ 6. Central File Packet to include: LIMS Worklist, Method Checklist, Calibration and Control Reports

COMMENTS: Click here to enter text.

	1	2	3	4	5	6
а	cal 1 SLE and injection plate	Internal control urine	1390-1			
b	cal 2	negative blood	1359-1			
С	cal 3	1243-1	1383-1			
d	cal 4	1265-1	negative urine			
е	Cal 5	1300-1	1368-1			
f	cal 6	1319-1				
g	cal 7	1336-1				
h	Internal control (blood)	1338-2				Cal 1 mixing plate

Plate position 3

c2023-___--



Batch results D:\MassHunter\Data\2023\am 27-28\062823\QuantResults\cann.batch.bin

Calibration Last Update 6/29/2023 12:15:02 PM

Instrument
Type
Acq. Method
Sample Position

69679 QC AM 27 THC quant.m P3-H1

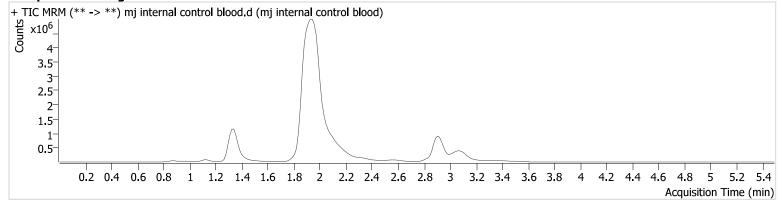
Injection Volume 10
Acq. Date-Time 6/28/2023 8:54:53 PM

Sample Info.

Data File Sample Operator Comment mj internal control blood d mj internal control blood

Anne Nord

Only drugs and concentrations listed on the laboratory report itself are appropriate to be used for interpretation purposes. Any drugs or values included in the notes but not included on the report are used by laboratory personnel to make determinations/reach conclusions within the confines of the methods



Name	RT	Resp.	S/N	Ratio	S/N	ISTD Resp.	Final Conc.
THC-OH	1.334	63761	∞	823.91	336.5	3292023	4.573 ng/ml
THC-COOH	1.358	79521	∞	271.50	∞	968464	15.413 ng/ml
THC	2.926	553390 128 4	31315900 447900 . 0	22.68	381.4	3849420	4.984 ng/ml



Batch results D:\MassHunter\Data\2023\am 27-28\062823\QuantResults\cann.batch.bin

Calibration Last Update 6/29/2023 12:15:02 PM

Instrument Type Acq. Method Sample Position 69679 Sample AM 27 THC quant.m P3-B2

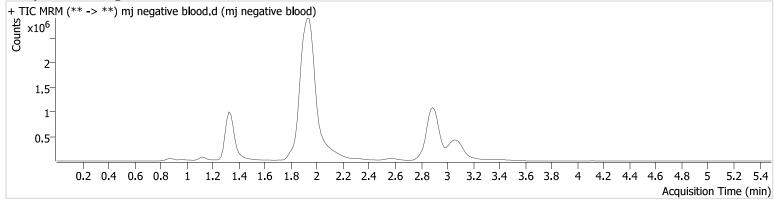
 Injection Volume
 10

 Acq. Date-Time
 6/28/2023 9:01:28 PM

Acq. Date-Time Sample Info.

Data File Sample Operator Comment mj negative blood.d mj negative blood Anne Nord

Only drugs and concentrations listed on the laboratory report itself are appropriate to be used for interpretation purposes. Any drugs or values included in the notes but not included on the report are used by laboratory personnel to make determinations/reach conclusions within the confines of the methods





Batch resultsD:\MassHunter\Data\2023\am 27-28\062823\QuantResults\cann.batch.bin

Calibration Last Update 6/29/2023 12:15:02 PM

Instrument
Type
Acq. Method
Sample Position

Injection Volume

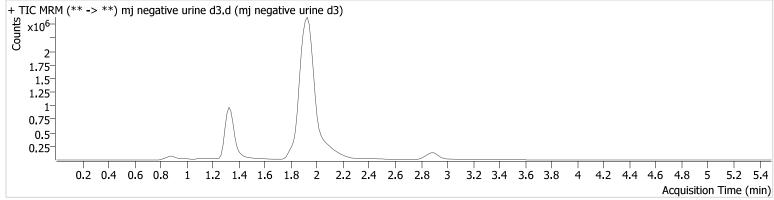
69679 Sample AM 27 THC quant.m

P3-D3 10 6/28/2023 11:13:27 PM

Acq. Date-Time Sample Info.

Data File Sample Operator Comment mj negative urine d3.d mj negative urine d3 Anne Nord

Only drugs and concentrations listed on the laboratory report itself are appropriate to be used for interpretation purposes. Any drugs or values included in the notes but not included on the report are used by laboratory personnel to make determinations/reach conclusions within the confines of the methods.





Batch results D:\MassHunter\Data\2023\am 27-28\062823\QuantResults\cann.batch.bin

Sample

Calibration Last Update 6/29/2023 12:15:02 PM

Instrument **Type** Acq. Method **Sample Position Injection Volume**

69679 Sample AM 27 THC quant.m P3-A2

10

6/28/2023 11:33:15 PM

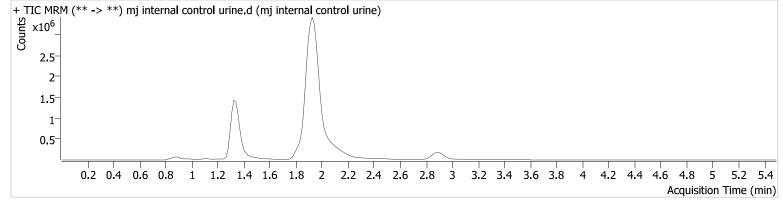
Acq. Date-Time Sample Info.

Data File Operator Comment

mj internal control urine.d mj internal control urine

Anne Nord

Only drugs and concentrations listed on the laboratory report itself are appropriate to be used for interpretation purposes. Any drugs or values included in the notes but not included on the report are used by laboratory personnel to make determinations/reach conclusions within the confines of



Name	RT	Resp.	S/N	Ratio	S/N	ISTD Resp.	Final Conc.
THC-OH	1.334	73580	1427.0	876.21	∞	4303535	4.088 ng/ml
THC-COOH	1.358	70925	∞	293.26	∞	922272	14.557 ng/ml
THC	2.911	142212	1113.0	23.95	285.5	1069698	4.647 ng/ml



Batch results D:\MassHunter\Data\2023\am 27-28\062823\QuantResults\cann.batch.bin

Calibration Last Update 6/29/2023 12:15:02 PM

Instrument
Type
Acq. Method
Sample Position

69679 Sample AM 27 THC quant.m

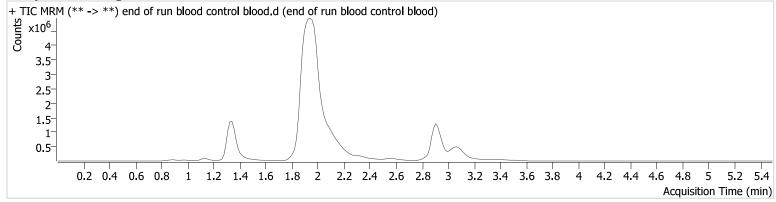
6/28/2023 11:39:51 PM

P3-H1 10

Injection Volume Acq. Date-Time Sample Info. Data File
Sample
quant.m
Operator
Comment

end of run blood control blood.d end of run blood control blood Anne Nord

Only drugs and concentrations listed on the laboratory report itself are appropriate to be used for interpretation purposes. Any drugs or values included in the notes but not included on the report are used by laboratory personnel to make determinations/reach conclusions within the confines of the methods.



Name	RT	Resp.	S/N	Ratio	S/N	ISTD Resp.	Final Conc.
THC-OH	1.334	63998	∞	921.35	∞	3813996	4.020 ng/ml
THC-COOH	1.358	94032	∞	277.98	∞	1127079	15.629 ng/ml
THC	2.926	851223	∞	23.78	6905.3	5464335	5.360 ng/ml

Compound Calibration Report

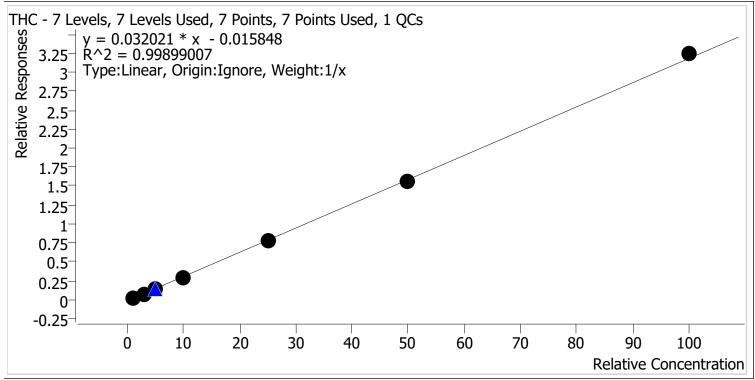


Batch results D:\MassHunter\Data\2023\am 27-28\062823\QuantResults\cann.batch.bin

Last Cal. Update 6/29/2023 12:15 PM

Analyst Name ISP\datastor

Analyte THC Internal Standard THC-d3



Sample	Level	Enabled	Expected Concentration	Final Concentration	Accuracy
mj cal 1	1	V	1.0	1.2	118.6
mj cal 2	2	V	3.0	2.9	97.9
mj cal 3	3	V	5.0	4.5	90.5
mj cal 4	4	V	10.0	9.4	94.1
mj cal 5	5	V	25.0	24.4	97.7
mj cal 6	6	~	50.0	49.6	99.2
mj cal 7	7	~	100.0	101.9	101.9

Compound Calibration Report

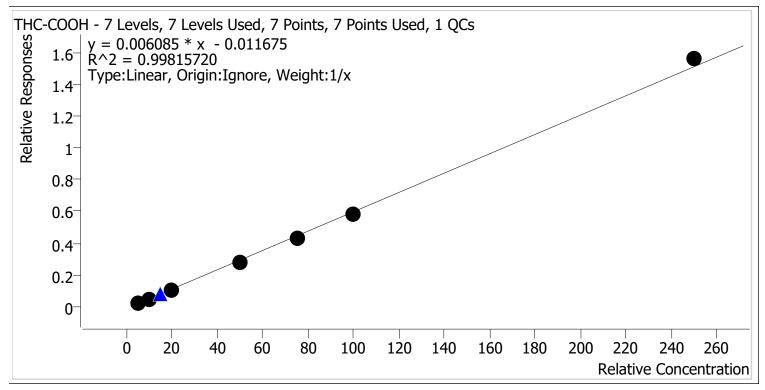


Batch results D:\MassHunter\Data\2023\am 27-28\062823\QuantResults\cann.batch.bin

Last Cal. Update 6/29/2023 12:15 PM

Analyst Name ISP\datastor

Analyte THC-COOH Internal Standard THC-COOH-d9



Sample	Level	Enabled	Expected Concentration	Final Concentration	Accuracy
mj cal 1	1	V	5.0	5.7	114.2
mj cal 2	2	V	10.0	9.9	99.5
mj cal 3	3	~	20.0	18.7	93.7
mj cal 4	4	V	50.0	47.7	95.4
mj cal 5	5	~	75.0	72.7	97.0
mj cal 6	6	~	100.0	97.0	97.0
mj cal 7	7	V	250.0	258.2	103.3

Compound Calibration Report

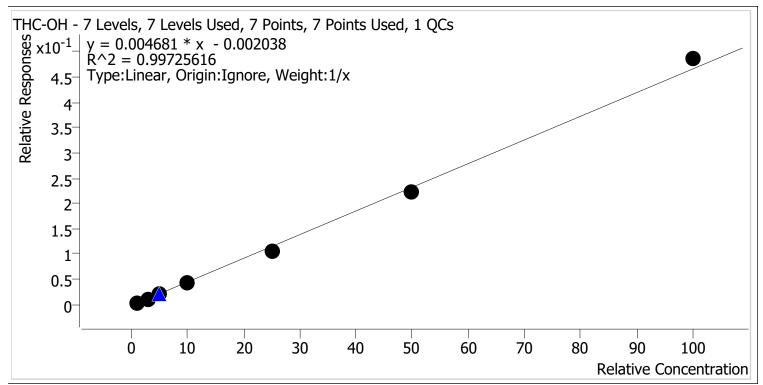


Batch results D:\MassHunter\Data\2023\am 27-28\062823\QuantResults\cann.batch.bin

Last Cal. Update 6/29/2023 12:15 PM

Analyst Name ISP\datastor

Analyte THC-OH Internal Standard THC-OH-d3



Sample	Level	Enabled	Expected Concentration	Final Concentration	Accuracy
mj cal 1	1	V	1.0	1.2	116.7
mj cal 2	2	V	3.0	3.0	99.3
mj cal 3	3	V	5.0	4.7	94.4
mj cal 4	4	V	10.0	9.7	96.8
mj cal 5	5	V	25.0	23.0	92.1
mj cal 6	6	V	50.0	48.2	96.4
mi cal 7	7	V	100.0	104.2	104.2



Batch results D:\MassHunter\Data\2023\am 27-28\062823\QuantResults\cann.batch.bin

Calibration Last Update 6/29/2023 12:15:02 PM

Instrument **Type** Acq. Method **Sample Position** 69679 Cal AM 27 THC quant.m P3-A1

Injection Volume 10 6/28/2023 8:08:40 PM

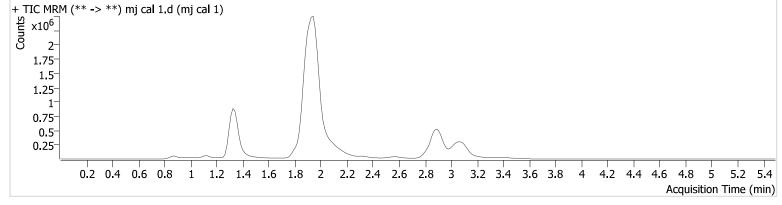
Acq. Date-Time Sample Info.

Data File Sample Operator Comment

mj cal 1.d mj cal 1 Anne Nord

Only drugs and concentrations listed on the laboratory report itself are appropriate to be used for interpretation purposes. Any drugs or values included in the notes but not included on the report are used by laboratory personnel to make determinations/reach conclusions within the confines of

the methods



Name	RT	Resp.	S/N	Ratio	S/N	ISTD Resp.	Final Con	C.
THC-OH	1.334	10393	125.7	816.46	∞	3032533	1.167 ng/ml	Low
THC-COOH	1.358	17726	∞	291.34	∞	768465	5.709 ng/ml	
THC	2.911	52405	1088.6	29.12	∞	2367399	1.186 ng/ml	



Batch results D:\MassHunter\Data\2023\am 27-28\062823\QuantResults\cann.batch.bin

Calibration Last Update 6/29/2023 12:15:02 PM

Instrument **Type** Acq. Method **Sample Position** 69679 Cal AM 27 THC quant.m P3-B1

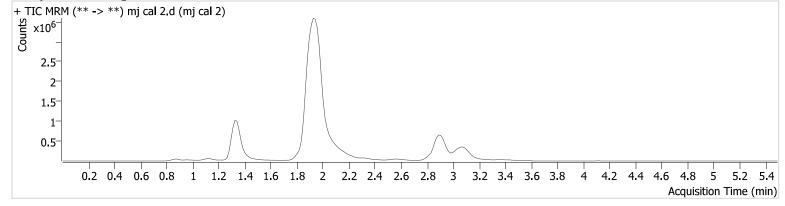
Injection Volume 10 Acq. Date-Time 6/28/2023 8:15:24 PM

Sample Info.

Data File Sample Operator Comment

mj cal 2.d mj cal 2 Anne Nord

Only drugs and concentrations listed on the laboratory report itself are appropriate to be used for interpretation purposes. Any drugs or values included in the notes but not included on the report are used by laboratory personnel to make determinations/reach conclusions within the confines of



Name	RT	Resp.	S/N	Ratio	S/N	ISTD Resp.	Final Con	C.
THC-OH	1.334	37305	∞	813.26	∞	3133181	2.979 ng/ml	Low
THC-COOH	1.358	41542	∞	284.90	∞	850554	9.945 ng/ml	
THC	2.926	227759	∞	23.48	381.0	2913037	2.937 ng/ml	



Batch results D:\MassHunter\Data\2023\am 27-28\062823\QuantResults\cann.batch.bin

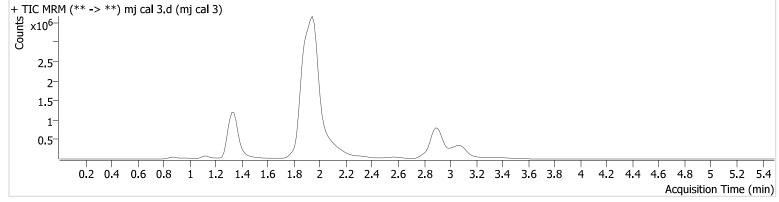
Calibration Last Update 6/29/2023 12:15:02 PM

Instrument **Type** Acq. Method **Sample Position** 69679 Cal AM 27 THC quant.m P3-C1

Injection Volume 10 Acq. Date-Time 6/28/2023 8:22:00 PM Sample Info.

Data File Sample Operator Comment mj cal 3.d mj cal 3 Anne Nord

Only drugs and concentrations listed on the laboratory report itself are appropriate to be used for interpretation purposes. Any drugs or values included in the notes but not included on the report are used by laboratory personnel to make determinations/reach conclusions within the confines of



Name	RT	Resp.	S/N	Ratio	S/N	ISTD Resp.	Final Conc.
THC-OH	1.334	72855	∞	831.71	∞	3632248	4.720 ng/ml
THC-COOH	1.358	102353	∞	271.02	∞	999389	18.750 ng/ml
THC	2.926	483179	∞	24.38	561.0	3742175	4.527 ng/ml



Batch results D:\MassHunter\Data\2023\am 27-28\062823\QuantResults\cann.batch.bin

Calibration Last Update 6/29/2023 12:15:02 PM

Instrument **Type** Acq. Method **Sample Position** 69679 Cal AM 27 THC quant.m P3-D1

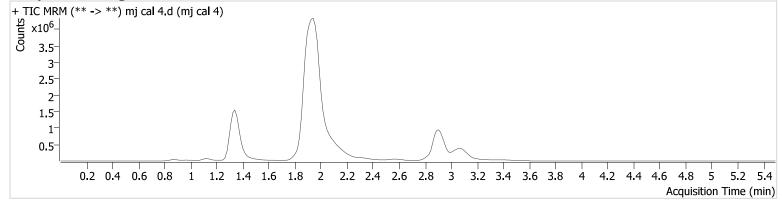
Injection Volume 10 6/28/2023 8:28:35 PM

Acq. Date-Time Sample Info.

Data File Sample

Operator Comment mj cal 4.d mj cal 4 Anne Nord

Only drugs and concentrations listed on the laboratory report itself are appropriate to be used for interpretation purposes. Any drugs or values included in the notes but not included on the report are used by laboratory personnel to make determinations/reach conclusions within the confines of the methods



Name	RT	Resp.	S/N	Ratio	S/N	ISTD Resp.	Final Conc.
THC-OH	1.334	144110	∞	813.65	211840 167397 407.0	3328942	9 . 683 ng/ml
THC-COOH	1.358	258069	∞	268.63	∞	926798	47.679 ng/ml
THC	2.911	1047345	30437.6	23.49	∞	3669132	9.409 ng/ml



Batch results D:\MassHunter\Data\2023\am 27-28\062823\QuantResults\cann.batch.bin

Calibration Last Update 6/29/2023 12:15:02 PM

Instrument
Type
Acq. Method
Sample Position
Injection Volume

69679 Cal AM 27 THC quant.m

P3-E1 10 6/28/2023 8:35:09 PM

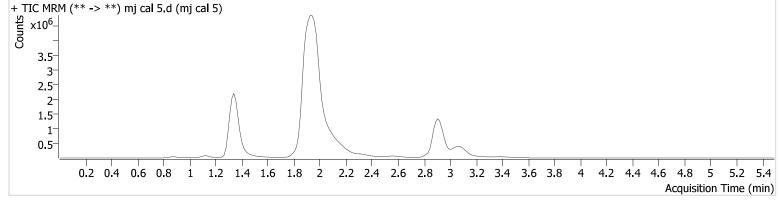
Acq. Date-Time Sample Info.

Data File Sample Operator Comment mj cal 5.d mj cal 5 Anne Nord

Only drugs and concentrations listed on the laboratory report itself are appropriate to be used for interpretation purposes. Any drugs or values included in the notes but not included on the report are used by laboratory personnel to make determinations/reach conclusions within the confines of the methods

imple tillo.





Name	RT	Resp.	S/N	Ratio	S/N	ISTD Resp.	Final Conc.
THC-OH	1.334	350708	4411.6	884.57	∞	3316863	23.023 ng/ml
THC-COOH	1.358	410278	∞	262.65	∞	951911	72.750 ng/ml
THC	2.926	2807274 43	79734946 412490.0	24.44	4206.3	3662485	24.432 ng/ml



Batch results D:\MassHunter\Data\2023\am 27-28\062823\QuantResults\cann.batch.bin

Calibration Last Update 6/29/2023 12:15:02 PM

Instrument **Type** Acq. Method **Sample Position** 69679 Cal AM 27 THC quant.m P3-F1

Injection Volume 10 6/28/2023 8:41:45 PM

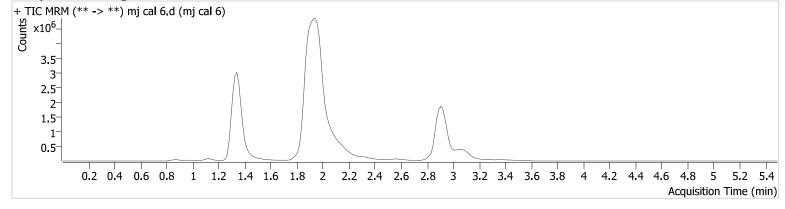
Acq. Date-Time Sample Info.

Data File Sample Operator Comment

mj cal 6.d mj cal 6 Anne Nord

Only drugs and concentrations listed on the laboratory report itself are appropriate to be used for interpretation purposes. Any drugs or values included in the notes but not included on the report are used by laboratory personnel to make determinations/reach conclusions within the confines of

the methods



Name	RT	Resp.	S/N	Ratio	S/N	ISTD Resp.	Final Conc.	
THC-OH	1.334	743559	58560.7	865.01	∞	3326072	48.193 ng/ml	
THC-COOH	1.358	547068	∞	263.37	∞	945777	96.978 ng/ml	
THC	2.926	5740984 5	280763391 962350 . 0	24.87	82490 . 6	3649478	49.621 ng/ml	



Batch results D:\MassHunter\Data\2023\am 27-28\062823\QuantResults\cann.batch.bin

Calibration Last Update 6/29/2023 12:15:02 PM

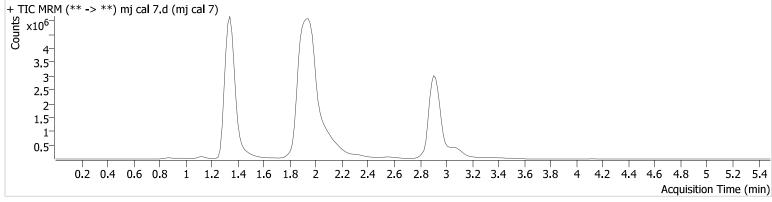
Instrument
Type
Acq. Method
Sample Position
Injection Volume

69679 Cal AM 27 THC quant.m

AM 27 THC quant.m P3-G1 10 6/28/2023 8:48:19 PM

Acq. Date-Time Sample Info. Data File Sample Operator Comment mj cal 7.d mj cal 7 Anne Nord

Only drugs and concentrations listed on the laboratory report itself are appropriate to be used for interpretation purposes. Any drugs or values included in the notes but not included on the report are used by laboratory personnel to make determinations/reach conclusions within the confines of the methods



Name	RT	Resp.	S/N	Ratio	S/N	ISTD Resp.	Final Conc.
THC-OH	1.334	1565749	∞	807.59	∞	3222522	104.233 ng/ml
THC-COOH	1.358	1304350	∞	258.33	∞	836447	258.189 ng/ml
THC	2.911	11564492	∞	24.88	8671.0	3561891	101.888 ng/ml